


ESET Tech Center

Kennisbank > Legacy > Disable macOS update notifications in ESET PROTECT (8.x)

Disable macOS update notifications in ESET PROTECT (8.x)

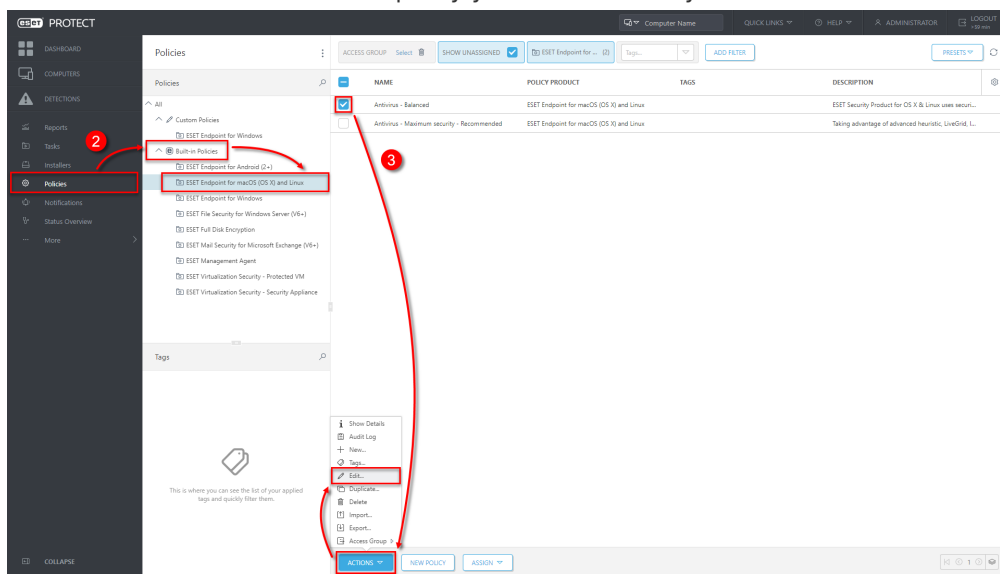
Steef | ESET Nederland - 2021-06-18 - Reacties (0) - Legacy

Issue

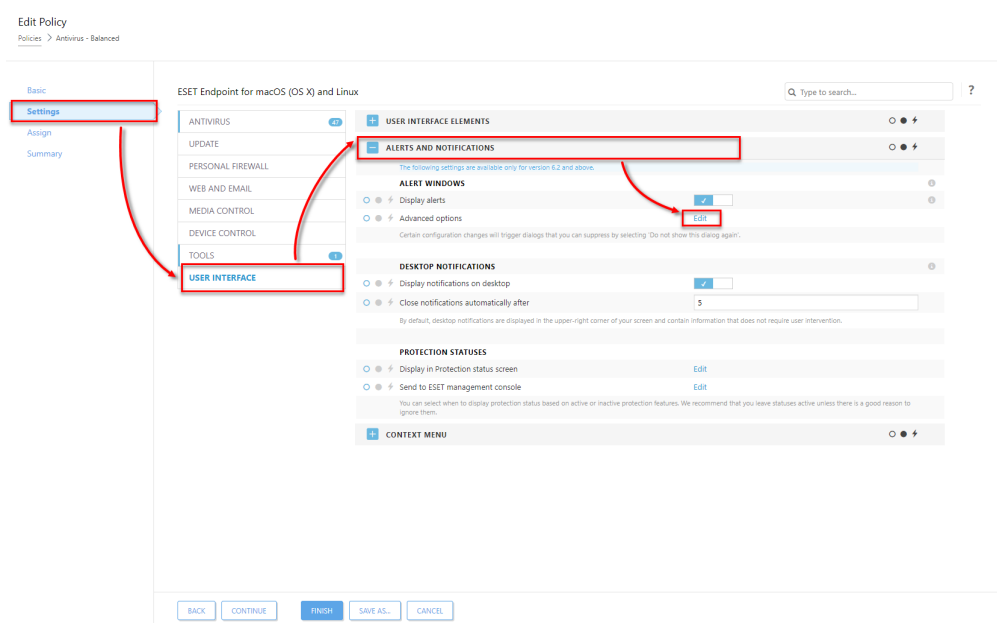
- Your ESET product notifies you with a yellow or red icon  and displays the notification "Operating system is not up to date"
- Disable macOS update notifications using ESET PROTECT

Solution

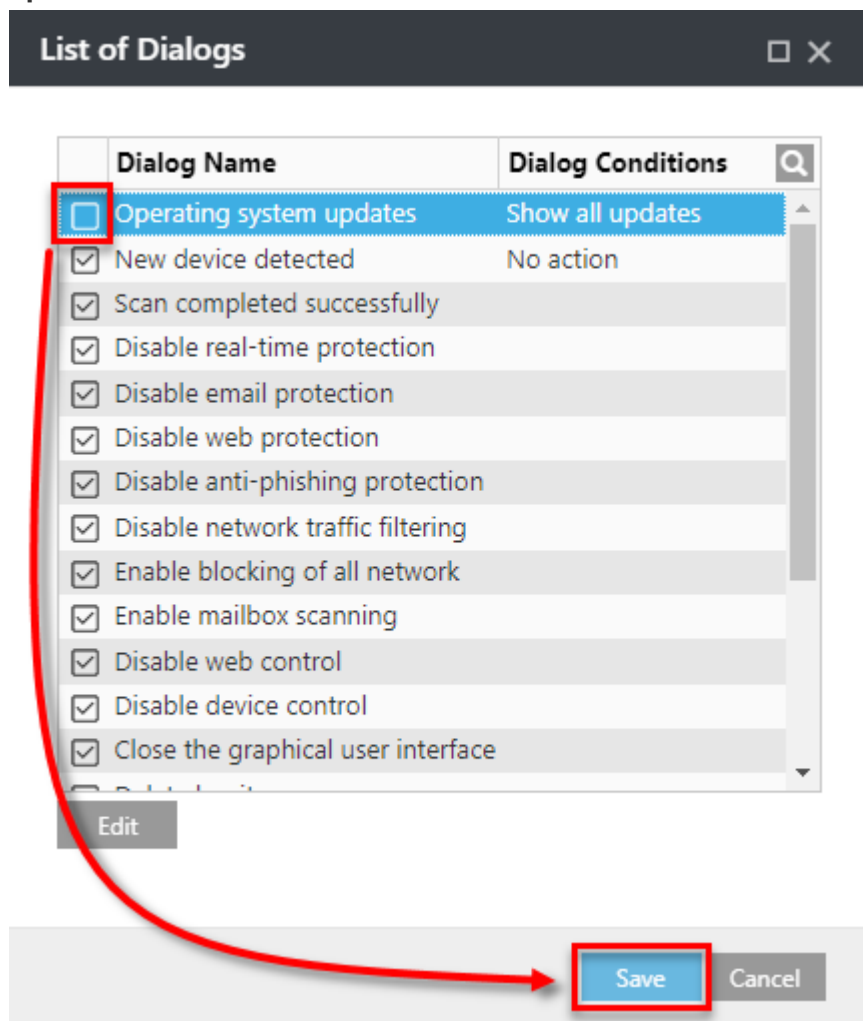
1. [Open the ESET PROTECT Web Console](#) in your web browser and log in.
2. Click **Policies**, expand **Built-in Policies** and click **ESET Endpoint for macOS (OS X) and Linux**.
3. Select the check box next to the policy you want to modify and click **Actions** → **Edit**.



4. Click **Settings** → **User interface**, expand **Alerts and notifications** and next to **Advanced options**, click **Edit**.



- In the **Dialog Name** column, deselect the check box next to **Operating system updates** and click **Save**.



- Click **Finish**. The policy will apply to computers a

Edit Policy

Policies > Antivirus - Balanced

Basic

Settings

Assign

Summary

ESET Endpoint for macOS (OS X) and Linux

Type to search...?

ANTIVIRUS

UPDATE

PERSONAL FIREWALL

WEB AND EMAIL

MEDIA CONTROL

DEVICE CONTROL

TOOLS

USER INTERFACE

USER INTERFACE ELEMENTS

ALERTS AND NOTIFICATIONS

ALERT WINDOWS

DESKTOP NOTIFICATIONS

PROTECTION STATUSES

CONTEXT MENU

BACK

CONTINUE

FINISH

SAVE AS...

CANCEL

signed to this policy.